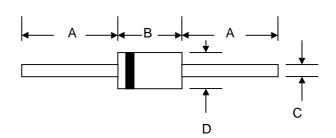


1.0A SCHOTTKY BARRIER DIODE

Features

- Schottky Barrier Chip
- Guard Ring Die Construction for Transient Protection
- High Current Capability
- Low Power Loss, High Efficiency
- High Surge Current Capability
- For Use in Low Voltage, High Frequency Inverters, Free Wheeling, and Polarity Protection Applications



Mechanical Data

- Case: DO-41, Molded Plastic
- Terminals: Plated Leads Solderable per

MIL-STD-202, Method 208

- Polarity: Cathode Band
- Weight: 0.34 grams (approx.)
- Mounting Position: Any
- Marking: Type Number
- Lead Free: For RoHS / Lead Free Version,
 Add "-LF" Suffix to Part Number, See Page 4

DO-41					
Dim	Min	Max			
Α	25.4	_			
В	4.06	5.21			
С	0.71	0.864			
D	2.00	2.72			
All Dimensions in mm					

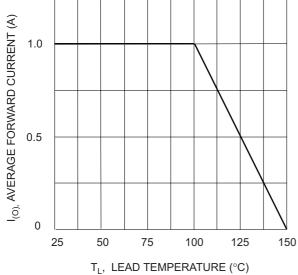
Maximum Ratings and Electrical Characteristics @T_A=25°C unless otherwise specified

Single Phase, half wave, 60Hz, resistive or inductive load. For capacitive load, derate current by 20%.

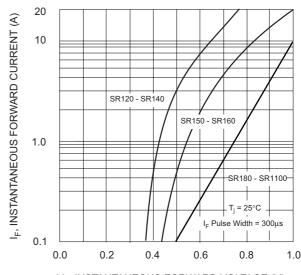
Characteristic	Symbol	SR120	SR130	SR140	SR150	SR160	SR180	SR1100	Unit
Peak Repetitive Reverse Voltage Working Peak Reverse Voltage DC Blocking Voltage	VRRM VRWM VR	20	30	40	50	60	80	100	V
RMS Reverse Voltage	VR(RMS)	14	21	28	35	42	56	70	٧
Average Rectified Output Current @T _L = 100°C (Note 1)	lo	1.0							Α
Non-Repetitive Peak Forward Surge Current 8.3ms Single half sine-wave superimposed on rated load (JEDEC Method)	IFSM	40					А		
Forward Voltage @I _F = 1.0A	VFM	0.50		0.70		0.85		V	
	IRM	0.5 10					mA		
Typical Junction Capacitance (Note 2)	Cj	110 80				pF			
Typical Thermal Resistance (Note 1)	RθJL RθJA	15 50						°C/W	
Operating and Storage Temperature Range	Тj, Tsтg	-65 to +150						°C	

Note: 1. Valid provided that leads are kept at ambient temperature at a distance of 9.5mm from the case.

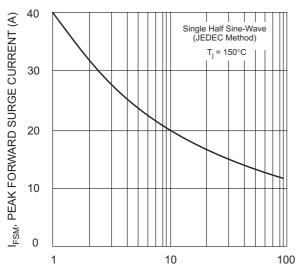
2. Measured at 1.0 MHz and applied reverse voltage of 4.0V D.C.



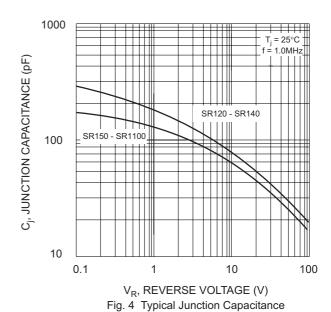
T_L, LEAD TEMPERATURE (°C)
Fig. 1 Forward Current Derating Curve



V_F, INSTANTANEOUS FORWARD VOLTAGE (V) Fig. 2 Typical Forward Characteristics



NUMBER OF CYCLES AT 60 Hz Fig. 3 Max Non-Repetitive Peak Fwd Surge Current



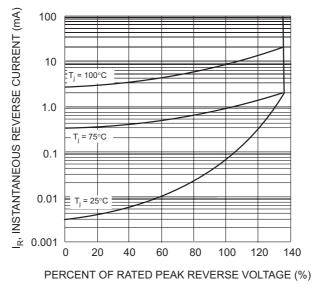
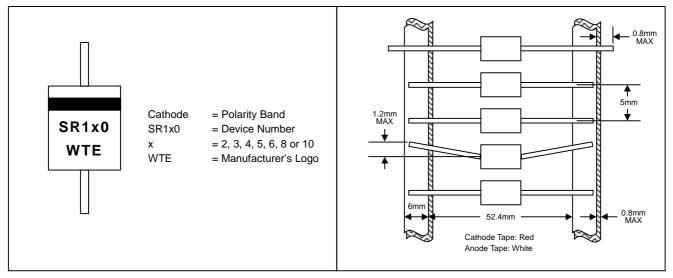


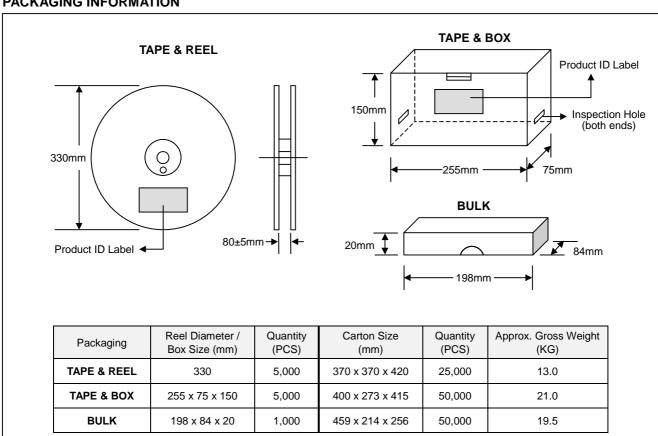
Fig. 5 Typical Reverse Characteristics

MARKING INFORMATION

TAPING SPECIFICATIONS



PACKAGING INFORMATION



Note: 1. Paper reel, white or gray color. Core material: plastic or metal.

2. Components are packed in accordance with $\dot{\text{EIA}}$ standard RS-296-E.

ORDERING INFORMATION

Product No.	Package Type	Shipping Quantity			
SR120-T3	DO-41	5000/Tape & Reel			
SR120-TB	DO-41	5000/Tape & Box			
SR120	DO-41	1000 Units/Box			
SR130-T3	DO-41	5000/Tape & Reel			
SR130-TB	DO-41	5000/Tape & Box			
SR130	DO-41	1000 Units/Box			
SR140-T3	DO-41	5000/Tape & Reel			
SR140-TB	DO-41	5000/Tape & Box			
SR140	DO-41	1000 Units/Box			
SR150-T3	DO-41	5000/Tape & Reel			
SR150-TB	DO-41	5000/Tape & Box			
SR150	DO-41	1000 Units/Box			
SR160-T3	DO-41	5000/Tape & Reel			
SR160-TB	DO-41	5000/Tape & Box			
SR160	DO-41	1000 Units/Box			
SR180-T3	DO-41	5000/Tape & Reel			
SR180-TB	DO-41	5000/Tape & Box			
SR180	DO-41	1000 Units/Box			
SR1100-T3	DO-41	5000/Tape & Reel			
SR1100-TB	DO-41	5000/Tape & Box			
SR1100	DO-41	1000 Units/Box			

- 1. Products listed in **bold** are WTE **Preferred** devices.
- Shipping quantity given is for minimum packing quantity only. For minimum order quantity, please consult the Sales Department.
- To order RoHS / Lead Free version (with Lead Free finish), add "-LF" suffix to part number above. For example, SR120-TB-LF.

Won-Top Electronics Co., Ltd (WTE) has checked all information carefully and believes it to be correct and accurate. However, WTE cannot assume any responsibility for inaccuracies. Furthermore, this information does not give the purchaser of semiconductor devices any license under patent rights to manufacturer. WTE reserves the right to change any or all information herein without further notice.

WARNING: DO NOT USE IN LIFE SUPPORT EQUIPMENT. WTE power semiconductor products are not authorized for use as critical components in life support devices or systems without the express written approval.

Won-Top Electronics Co., Ltd.

No. 44 Yu Kang North 3rd Road, Chine Chen Dist., Kaohsiung, Taiwan

Phone: 886-7-822-5408 or 886-7-822-5410

Fax: 886-7-822-5417 Email: sales@wontop.com Internet: http://www.wontop.com

We power your everyday.